# Financial Results for FY2020

SOHGO SECURITY SERVICES CO., LTD.

Securities Code: 2331

May 12, 2020



# Index

Section 1	Financial Results for FY2020	2
Section 2	Business Plan for FY2021	22
Section 3	Priority Measures	26

Section 1	Financial Results for FY2020
Section 2	Business Plan for FY2021
Section 3	Priority Measures

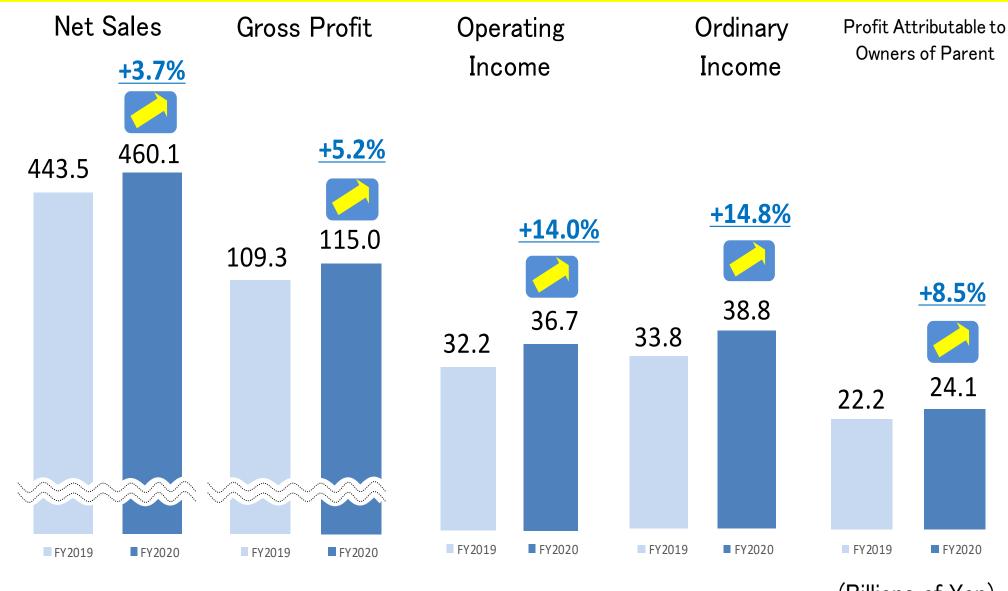
- Revenue growth for ten consecutive years/ Increase in profit for eight consecutive years concerning net income
- Achieved record high, both in sales and income

# 2 Increase in profit ratio

 Operating income ratio improved 0.7 percentage point Ordinary income ratio improved 0.9 percentage point

# 3 Promotion of M&A

- Subsidiary acquisition of KEIHANSHIN SECURITY SERVICES
- Strategic Partnership with Mitsubishi Corporation in facility management business



(Billions of Yen)

99.0%

106.3%

106.5%

105.1%

Achievement Ratio

Financial Results for FY2020	/L for FY20	<b>20 (vs. Bus</b> i	iness Plan)
(Billions of Yen)	FY2020	FY2020 Business Plan	Gap
Net Sales	460.1	465.0	(4.8)
Operating Income	36.7	34.6	2.1
Ordinary Income	38.8	36.5	2.3
Profit Attributable to Owners of Parent	24.1	23.0	1.1

Financial Results	for
FY2020	

Security Services

(Billions of Yen)

Electronic Security Services

Stationed Security Services

Transportation Security Services

General Property Management

and Fire Protection Services

Long-Term Care Services

Total

Other Services

# Net sales by Services

FY2020

358.1

175.5

116.9

65.6

69.2

28.1

4.6

460.1

FY2019

349.7

175.5

111.9

**62.2** 

**62.9** 

26.5

4.2

6

443.5

S	Section
•	Section

8.4

0.0

5.0

3.3

6.3

1.5

0.3

16.5

Change

2.4%

0.0%

4.5%

5.4%

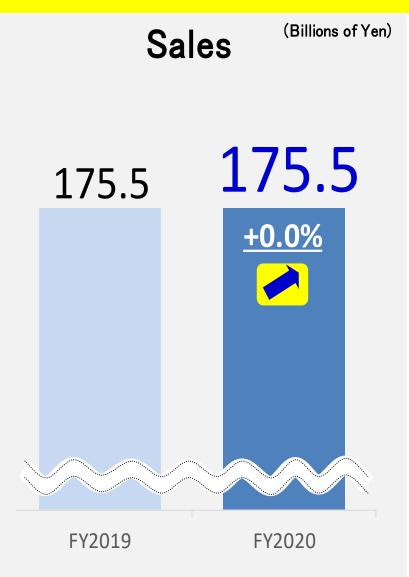
10.1%

5.7%

7.9%

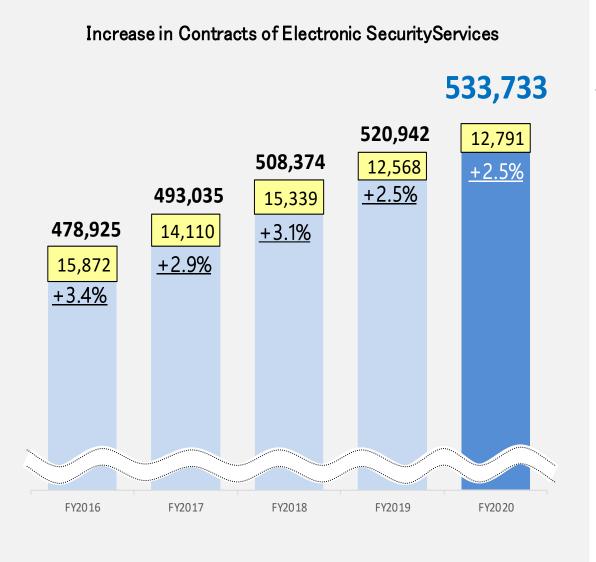
3.7%

YoY



Contract Sales	140.4 billion yen	Y o Y ratio	2.0%
Construction Sales	5.0 billion yen	Y o Y ratio	1.8%
Equipment Sales	30.0 billion yen	Y o Y ratio	(8.6%)

Up 0.0% YoY

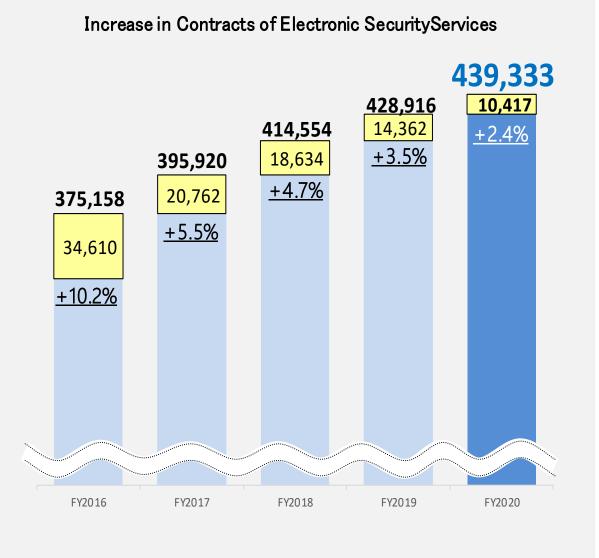


Total number of contracts

533,733

- ALSOK-ST (Standard)
- ALSOK-GV(G-five)
- ALSOK-G7(G-seven)

Up 2.5% YoY

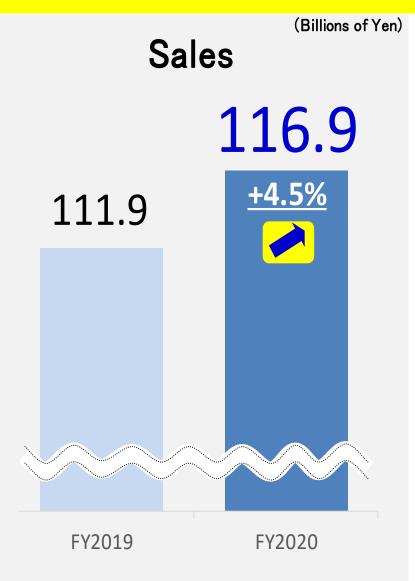


Total number of contracts 439,333

- Home Security Basic
- HOME ALSOK MIMAMORI SUPPORT

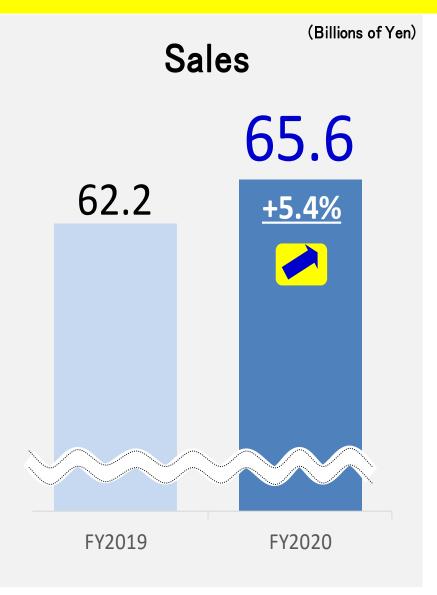
Note: Including the number of complex housing, the total number of contracts count up to approximately 1,210,000 houses.

Up 2.4% YoY



- Favorable long-term and short-term contracts
- Sales contribution of large-scale security orders such as G20 and Rugby World Cup 2019

Up 4.5% YOY



Total ATM approx. 73,800

Management System units

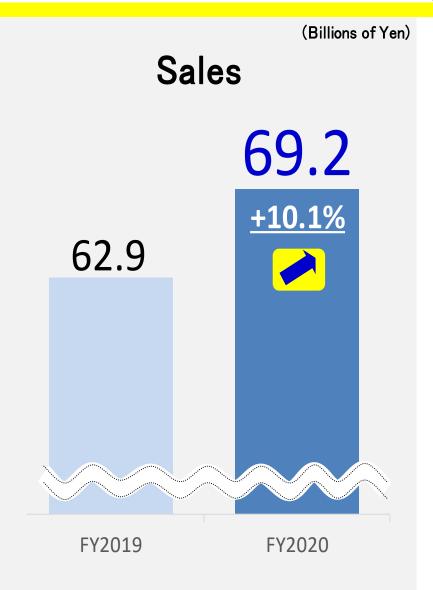
Expansion in outsource from regional financial institutions

Cash Deposit andDispenser MachineOn-line System

approx. 25,200 units

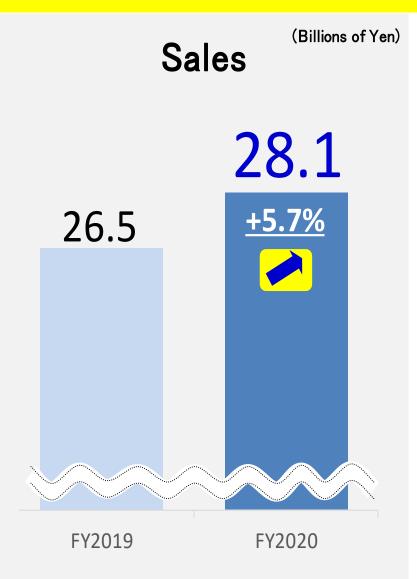
Strong orders from companies in service sector

Up 5.4% YOY



- Increase in construction revenue of Japan Facilio
- Stong performance in contract sales and equipment sales of building management and fire protection etc.
- Total number of AED units sold : approx. 191,700

Up 10.1% YOY



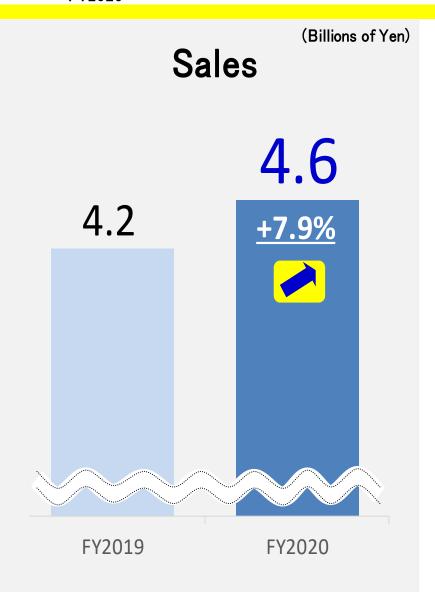
Increase in occupancy ratio and residents of care facilities

Occupancy ratio: Up 1.3pt Y oY

Residents of care facilities: Up 141 people Y o Y

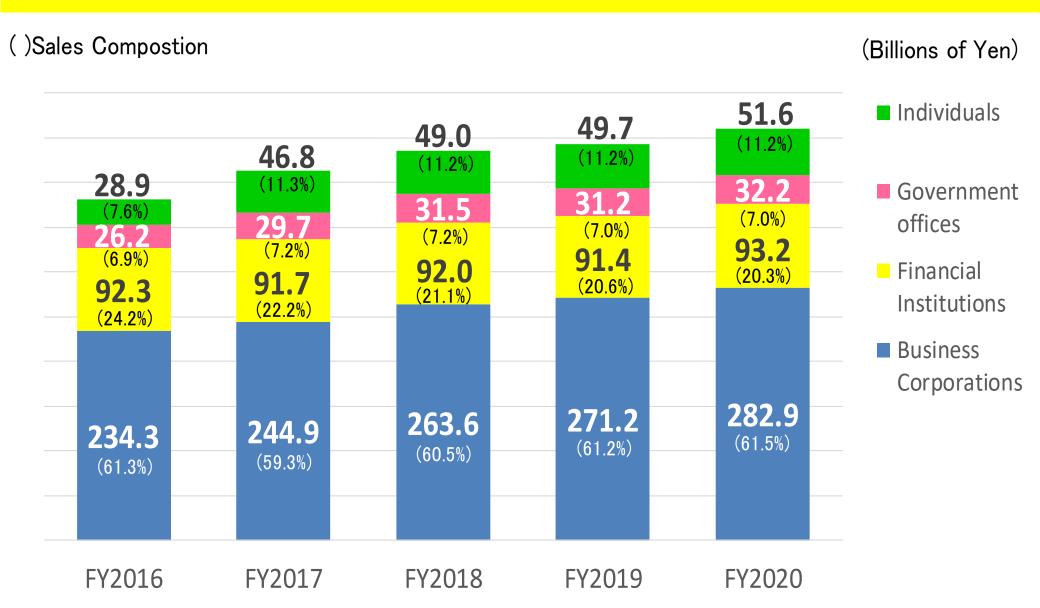
Effect by M&A

Up 5.7% YOY



- Information Security
- Safety Confirmation System
- MAMOLOOK, MIMAMORI Tag etc.

Up 7.9% YOY



Section1

10.9

2.6

4.6

1.8

2.0

1.1

0.2

(0.1)

0.1

0.9

4.5

(0.3)

Change

3.7%

3.3%

1.6%

10.4%

(2.6%)

3.4%

3.5%

1.5%

8.1%

8.7%

4.3%

14.0%

(0.4%)

Financial Results for FY2020	Analysis c	Analysis of the Profit and Loss			
(Billions of Yen)	FY2019	FY2020	YoY		

334.1

163.9

45.2

13.1

53.5

58.3

77.0

2.5

49.6

22.8

32.2

16

1.9

Cost of Sales

Labor cost

Depreciation

Cost of product sold & installation

Advertising expenses

Personnel cost

Depreciation

**Operating Income** 

Others

Expense

Others

SG & A

FY2020	Analysis of the Profit and Loss			
(Billions of Yen)	FY2019	FY2020	YoY	
Net Sales	443.5	460.1	16.5	

345.0

166.6

49.9

12.8

55.3

60.3

78.2

2.7

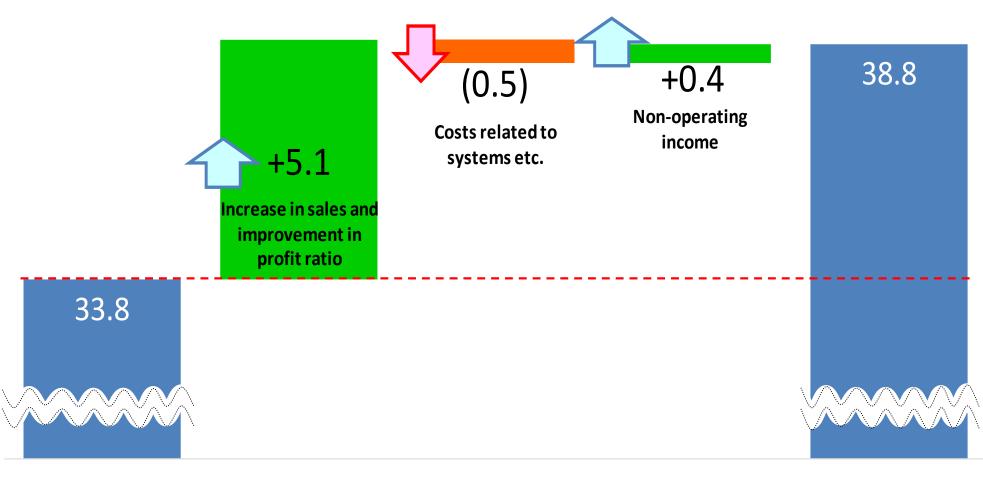
49.4

2.1

23.8

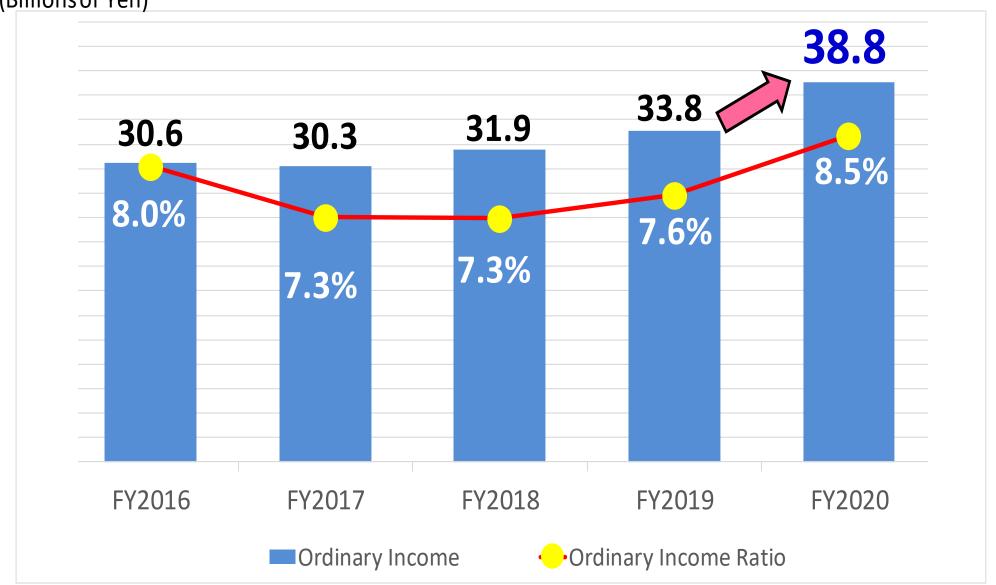
36.7

(Billions of Yen)



FY2019 FY2020





FY2020

# Consolidated Balance Sheet

Financial Results for Section1 (Billions of Yen) FY2020 FY2019 YoY FY2020 FY2019 YoY 208.0 5.9 229.4 21.4 Current liabilities 98.4 92.5 Current assets 56.3 53.8 2.3 Cash and deposits Notes and accounts payable 25.3 22.9 87.5 72.5 14.9 Short-term loans payable 16.3 12.3 4.0 Cash for Transportation Security (3.9)Services and advances paid Accounts payable 20.7 24.7 3.5 56.0 54.9 32.4 Notes and accounts receivable Other 36.0 1.1 (0.5)(1.5)1.6 (0.0)(0.5)5.3 17.1

Other	29.5	26.6	2.8				
				Noncurrent liabilities	59.9	60.5	
Noncurrent assets	199.3	202.0	(2.7)	Long-term loans payable	4.7	6.2	
Property, plant and equipment	90.4	89.4	0.9	Lease obligations	22.8	21.2	
Intagible assets	32.5	33.0	(0.4)	Retirement benefit liability	27.5	27.6	
Investments and other assets	76.2	79.5	(3.2)	Other	4.7	5.3	
				Total liabilities	158.3	153.0	
				Shareholders' equity	255.2	238.0	
				Total valuation and translation	(9.7)	(5.0)	
				adjustments			
				Non-controlling interests	24.9	24.0	
				Total net assets	270.4	257.0	
Total assets	428.7	410.1	18.6	Total liabilities and net assets	428.7	410.1	
19							

(4.7)

0.9

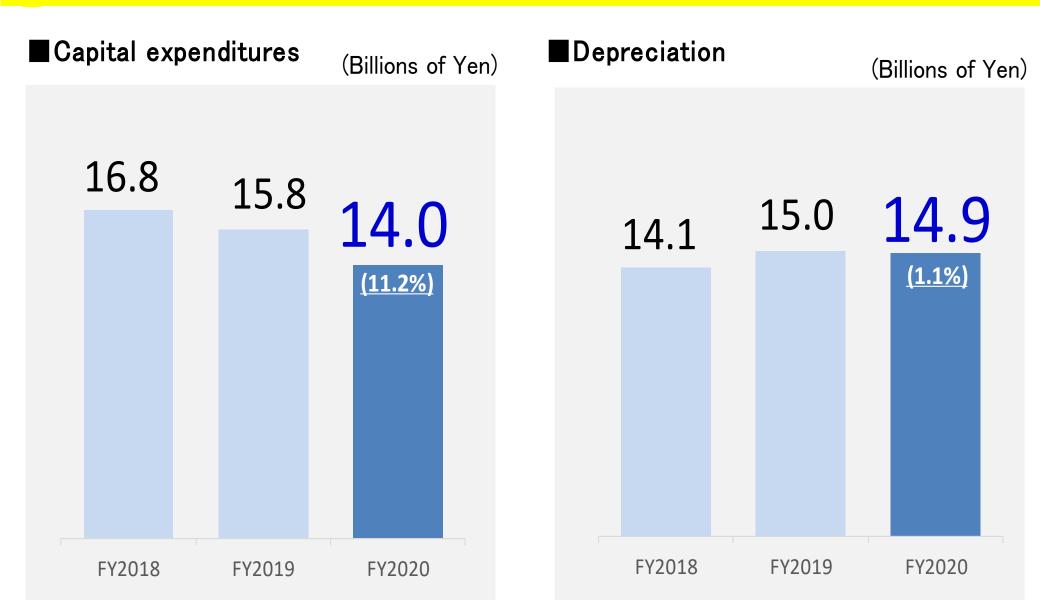
13.3

18.6

	FY2019	FY2020	YoY
Net cash provided by (used in) operating activities	28.7	33.8	5.1
Net cash provided by (used in) investing activities	(14.9)	(13.3)	1.5
Net cash provided by (used in) financing activities	(10.9)	(15.1)	(4.1)
Cash and cash equivalents at end of period	43.4	48.7	5.3

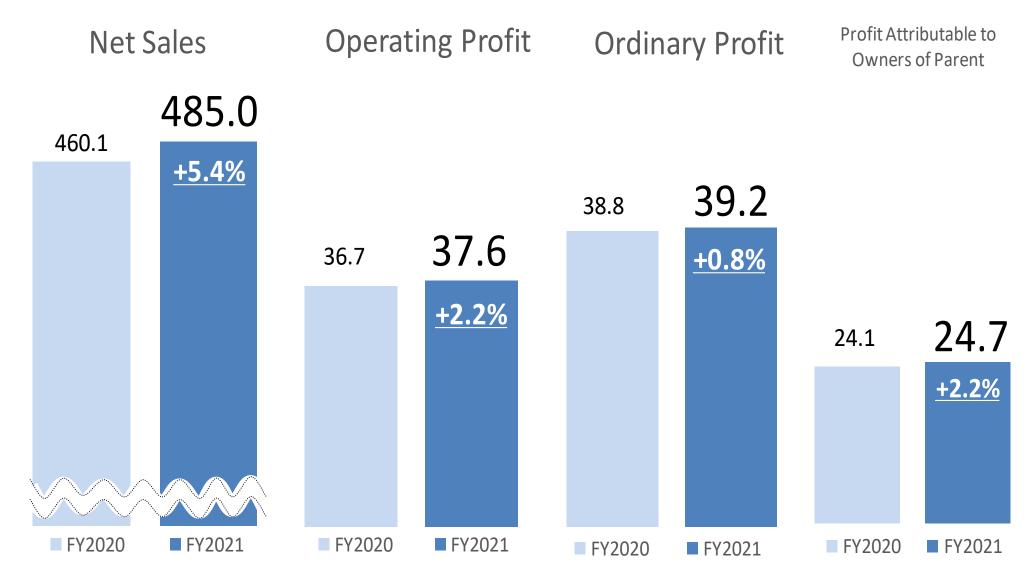
#### Major items of FY2020

●Net cash provided by (used in) operating activities	Income before income tax	38.3
	Depreciation	14.9
	Income taxes paid	(9.9)
	Increase/decrease in assets/liabilities for Transportation Security Services	(9.7)
Net cash provided by (used in) investing activities	Purchase of property, plant and equipment	(11.0)
	Purchase of intagible assets	(5.5)
●Net cash provided by (used in) financing activities	Dividents paid	(7.0)
	Repayments of lease obligations	(4.1)



Section 1	Financial Results for FY2020
Section 2	Business Plan for FY2021
Section 3	Priority Measures


# **Business Plan for FY2021**



Note: Decrease in sales with little more than 6 billion yen is anticipated due to the spread of Covid-19

(Bilions of Yen)

(Billions of Yen)



Payout ratio

28.7%

	FY2018	FY2019	FY2020	FY2021 (Forecast)
Dividends	60	66	70	70
per share	(30.0)Interim	(31.0)Interim	(34.5)Interim	(35.0)Interim
(Yen)	(30.0)Year-end	(35.0)Year-end	(35.5)Year-end	(35.0)Year-end

Note: ( ) represent dividends per share for interim and year-end

31.3%

29.3%

30.0%

Section 3	Priority Measures
Section 2	Business Plan for FY2021
Section 1	Financial Results for FY2020

## **☆** Priority measures of ALSOK Group

- 1 Measures to prevent the spread of Covid-19 (Coronavirus)
- 2 Advancement of long-term care business
- 3 Expansion of facility management business
- New products and services
- 5 TOKYO 2020 Olympic and Paralympic Games



Measures to prevent the spread of Covid-19

## **Initiatives**

# ■ Measures to prevent the spread of Covid-19

- Establishment of disaster countermeasures headquarter
- Wearing face mask, washing hands and gargle, and taking temperature by thermography
- Expansion to work from home and promoting staggered working hours
- Movement restriction from one's work place
- Admission restriction and thorough cleaning in facilities related to long-term care (Sterilization in facilities utilizing indoor spray [Hypochlorus acid water])
- Propasal of anti-virus products

etc.

## **☆** Advancement of long-term care business

Expansion of long-term care business by M&A

### Life Holdings

■ Life Co., Ltd.

Mainly operates private residential homes in Tokyo, Kanagawa, Saitama, and Chiba prefecture

■ MBIC Life Co., Ltd.

Operates various inspections such as food inspection and intestinal bacteria inspection based on Food Sanitation Act, to provide safety for the society

< Quantitative expansion >



< Qualitive expansion >

Long-term care facilities with a scale of 6,500 rooms a a whole



Established the position as dominant operator in the capital area

Enhancement in services which is not covered by insurance

Enhancement in facility development structure Enhancement of long-term care business by reorganization of corporate group

Wisnet Co., Ltd.

**HCM** Corporation

ALSOK Care & Support Co., Ltd

ANTEI CARE Ltd.



**Integrated Company** 

(October 1, 2020)

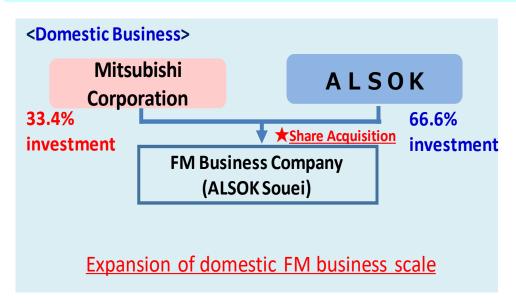


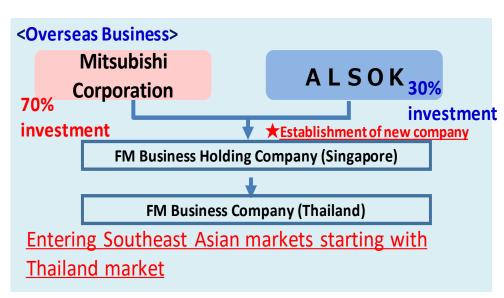
#### 公

#### **Expansion of facility Management business**

## Strategic partnership with Mitsubishi Corporation

Expansion of facility management (hearafter "FM") business scale both in domestic and international markets





Coprehensively develop services providing safety both domestically and internationally, by combining Mitsubishi Corporation's collective capabilities and global network with ALSOK's advanced FM technologies and security expertise

#### 公

#### New products and services (i)

#### **ALSOK-G7**

- In addtion to incursion, fire, and emergency report, ascertainment is possible by live images
- An abundance of optional services is added to provide the most suitable plan to accommodate each customer needs

Service started on Feburuary 28, 2020

#### **Various services**











#### **New Services**



#### Ascertainment by live images

Regardless of day and night, by the image sensor with sophisticated microhone, the image of the stores can be viewed via customer's smartphones and computers.





Other optional services to be added

Image storage using the cloud, image check of the entering and leaving, equipment control etc.



#### New products and services (ii)

# **Mobile Security Terminal MAMOLOOK**

In addition to the dispatch to the scene in case of emergency and GPS location information, fulfilling telephone function is enhanced Launched updated version on April 27, 2020

#### **Various services**

#### **■ Dispatch Service**

ALSOK staff can be dispatched to the scene upon request

- Location Information Service

  Providing location information utilizing GPS
- **Situation Confirmation Service**

Notification goes to ALSOK when pulling the strap of the terminal which safety confirmation is made at the same time with the report to emergency contacts

#### **New feature of MAMOLOOK**

■ Fulfilling telephone function

It can be used as a moblie phone and is possible to call and recieve calls from the numbers registered beforehand





ALSOK

Enhanced the function as the use for daily means of communication



#### New products and services (iii)

#### HOME ALSOK MIMAMORI SUPPORT

Countermeasures against disasters cooperating with local municipalities and various services setting "community-based care" as the key point

New model to be released on July 2020





#### ☆

#### **Tokyo 2020 Olympic and Paralympic Games**

# **Initiative toward Tokyo 2020 Olympic and Paralympic Games**

(Olympic scheduled to be held on July 23, 2021 and Paralympic schedued to be held on August 24, 2021)

Mobilize ALSOK Group's collective strengths and contribute to safe operation and success of the Games

ALSOK as the leading company

Security industry will work together to correspond to the event

## Disclaimer

Figures regarding the comapany's current plans and strategies that are not historical facts are forecasts of future performance, which contain risks and uncertainly.

Actual performance may differ widely from these figures as a result of economic conditions, competitive situation, progress in technology and other factors. Investors are advised to use independent judgement before making any investment.

