SOHGO SECURITY SERVICES CO., LTD. Securities Code : 2331 (1st Section of TSE) October 30, 2020



Index

Section 1	Financial Results for 2Q FY2021	2
Section 2	Business Plan for FY2021	22
Section 3	Priority Measures	25

Section 1	Financial Results for 2Q FY2021
Section 2	Business Plan for FY2021
Section 3	Priority Measures

Topics

1 Achieved record high in net sales on interim basis

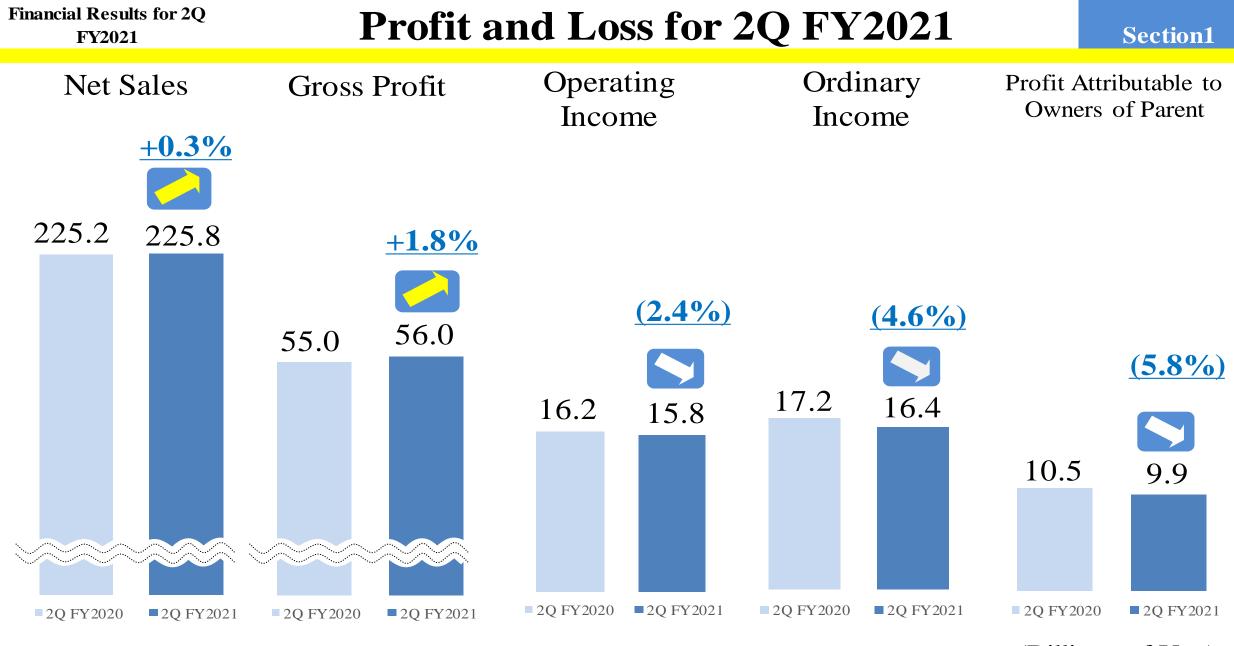
On interim basis, net sales achieved an increase for 10 consecutive years

2 Profit slightly declined in year to year comparison

Operating income, ordinary income, and profit attributable to owners of parent slightly declined

3 Promotion of M&A

Subsidiary acquisition of Life Holdings Co., Ltd.



4

(Billions of Yen)

Financial Results for 2Q FY2021 Profi	t and Loss for	2Q FY2021(vs	s. Business Pla	an) Section1
(Bilions of Yen)	2Q FY2021	2Q FY2021 Business Plan	Gap	Achievement Ratio
Net Sales	225.8	232.0	(6.1)	97.4%
Operating Income	15.8	15.8	(0.0)	99.7%
Ordinary Income	16.4	16.6	(0.1)	99.2%
Profit Attributable to Owners of Parent	9.9	9.9	0.0	100.6%

Financial Results for 2Q FY2021		Net sa	Section1		
[]	Billions of Yen)	2Q FY2020	2Q FY2021	YoY	Change
Securi	ty Services	176.4	173.0	(3.3)	(1.9%)
	Electronic Security Services	85.7	84.8	(0.9)	(1.1%)
	Stationed Security Services	58.3	55.6	(2.6)	(4.6%)
	Transportation Security Services	32.3	32.6	0.2	0.8%
General Property Management and Fire Protection Services		32.9	30.2	(2.6)	(8.0%)
Long-Term Care Services		13.6	19.9	6.3	46.6%
Other Services		2.2	2.6	0.3	16.0%
Total		225.2	225.8	0.6	0.3%

Financial Results for 2Q FY2021	Overview of	Electronic	Security Se	rvices	Section1
S	(Billions of Yen)				
		Contract Sales	70.1 billion yen	Y o Y Ratio	+0.5%
85.7	84.8	Construction Slaes	2.4 billion yen	Y o Y Ratio	+2.5%
	(1.1%) (1.1%)	Equipment Sales	12.2 billion yen	Y o Y Ratio	o (9.9%)
		1	Down	1.1%	/ • YoY
2Q FY2020	2Q FY2021	_			

Financial Results for 2Q Overview of Electronic Security Services [Corporate Clients] Section1 FY2021 **Increase in Contracts of Electronic Security Services Corporate Clients** 538,257 538,257 Total number of contracts 529,734 <u>+1.6%</u> 516,586 +2.5% ALSOK-G7(G-seven) 501,958 +2.9% 486,249 <u>+3.2%</u> <u>+3.0%</u> Up 1.6% yoy 2Q FY2017 2Q FY2018 2Q FY2019 2Q FY2020 2Q FY2021

9

Increase in Contracts of Electronic Security Services [Individual Clients]



Total number of contracts

444,700

• Home Security Basic

•HOME ALSOK MIMAMORI Support

Note: Including the number of complex housing, the total number of contracts count up to approximately 1,230,000 houses.

Up 2.3% yoy

Overview of Stationed Security Services

10

Section1

(Billions of Yen)



Sales

- Downturn of large-scale security orders from the recent fiscal year
- Reduction of short-term stationed security
 - services due to cancellation of events

Down 4.6% YoY

32.3

2Q FY2020

Overview of Transportation Security Services

Section1

(Billions of Yen)

32.6

+0.8%

2Q FY2021

Sales

Total ATM Management System

approx. 74,100 units

•Cash Deposit and Dispenser Machine On-line System

approx. 25,700 units

11

Up 0.8% YoY

FY2021

32.9

2Q FY2020

Sales

Section1

(Billions of Yen)

30.2

(8.0%)

2Q FY2021

Downturn of large-scale construction from recent

fiscal year

Strong performance in orders concerning antivirus

products

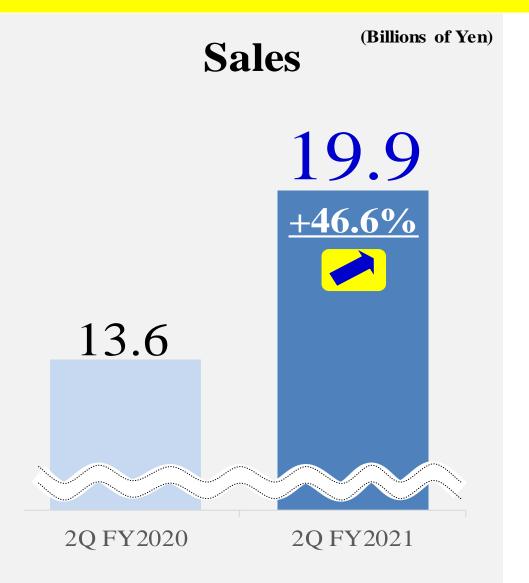
Total number of AED units sold

approx. 202,000 units

Down 8.0% YoY

Overview of Long-Term Care Services

Section1



- Increase in occupancy ratio and residents of care facilities
- Effect by M&A
 - Life Holdings Co., Ltd.

Up 46.6% yoy

Overview of Other Services



- Information Security
- Safety Confirmation System
- MAMOLOOK etc.
- Effect by M&A

14

MBIC Life Co., Ltd.

Up 16.0% yoy

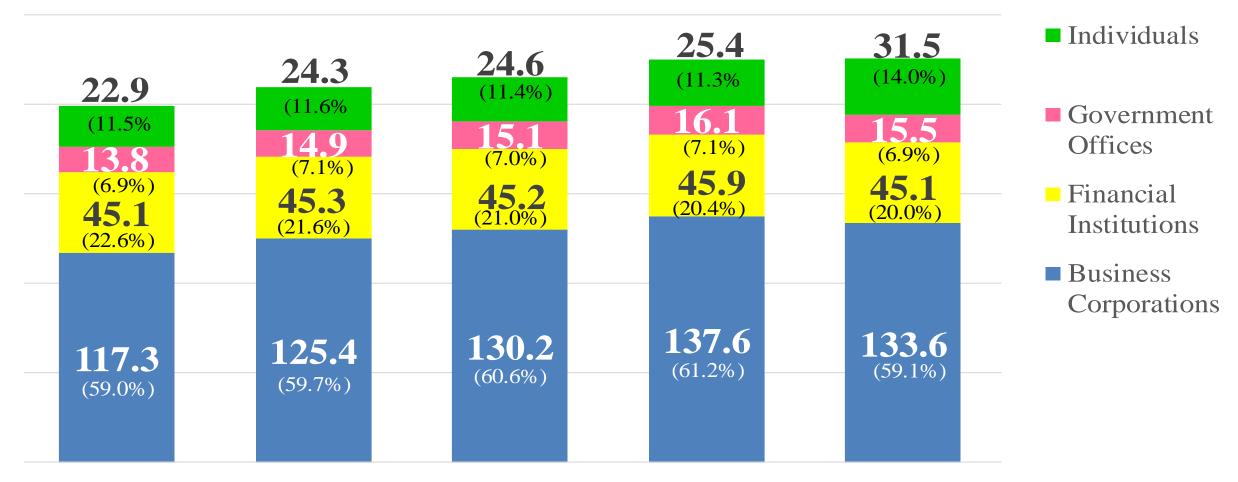
Financial Results for 2Q Sales by Client Type and Sales Composition

()Sales Compositon

FY2021

(Billions of Yen)

Section1



2Q FY2017 2Q FY2018 2Q FY2019 2Q FY2020 2Q FY2021

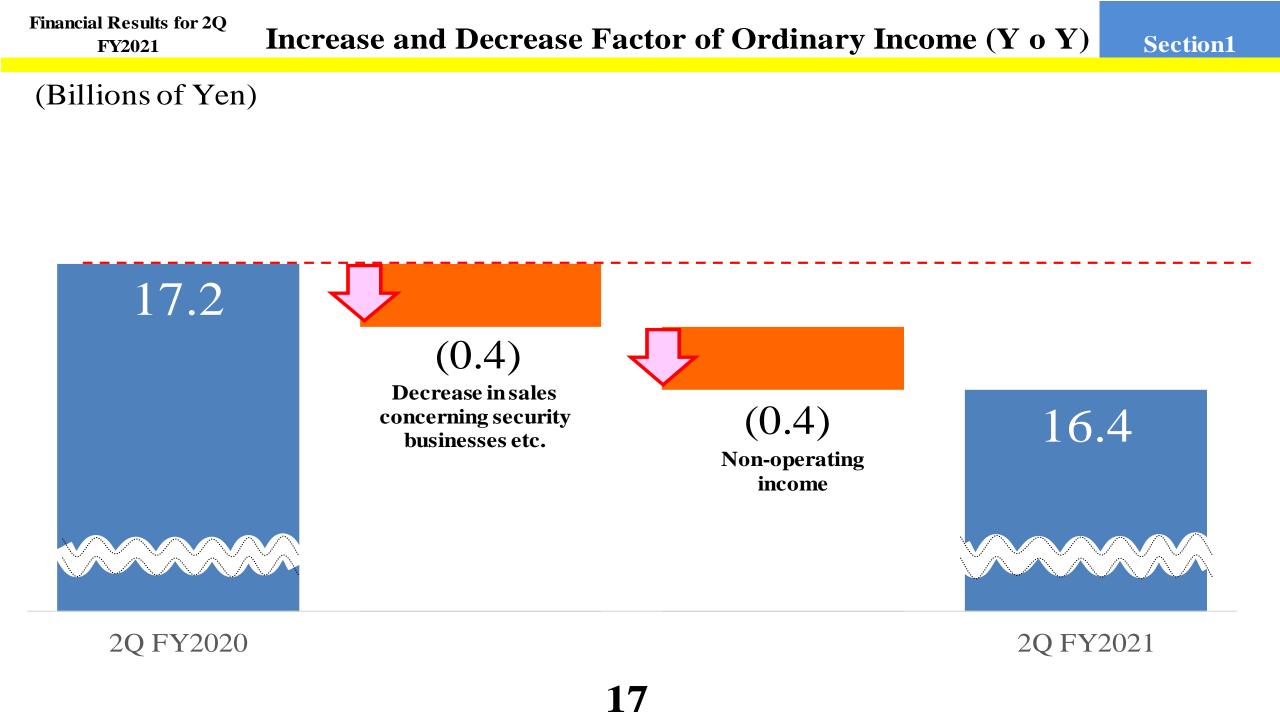
Analysis of the Profit and Loss

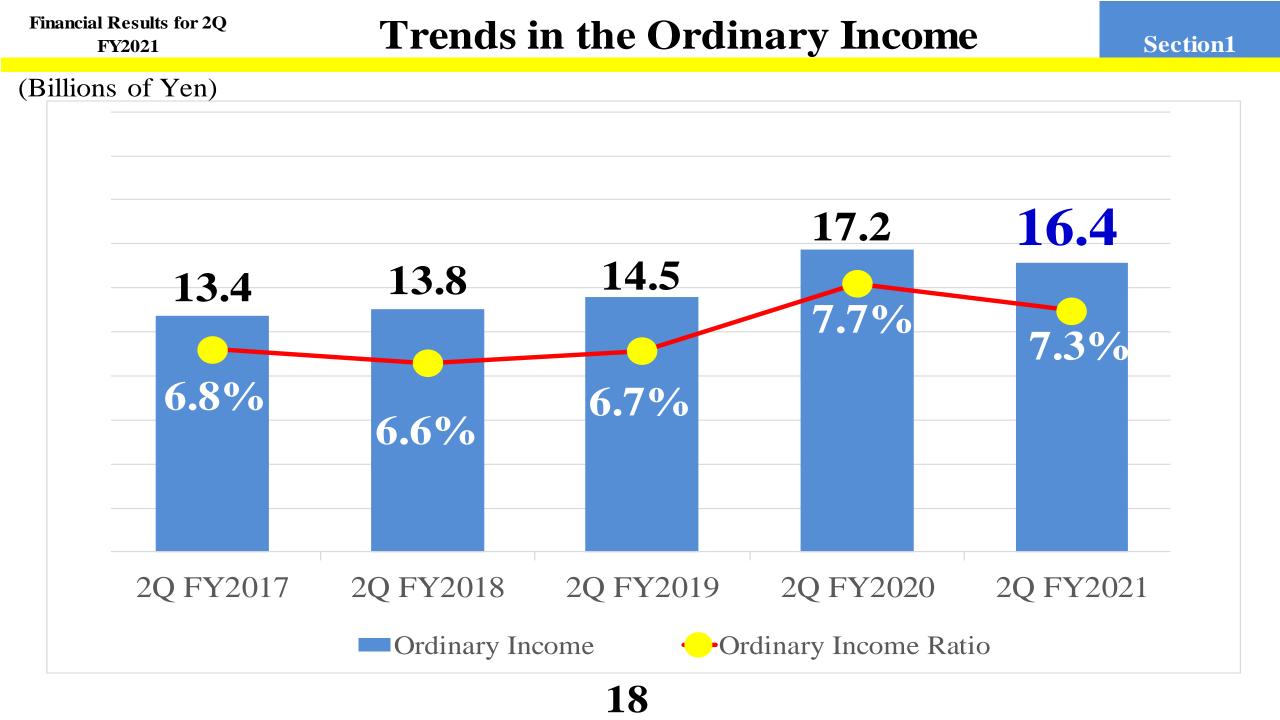
Financial Results for 2Q

FY2021

Section1

2Q FY2020	2Q FY2021	YoY	Change
225.2	225.8	0.6	0.3%
170.1	169.8	(0.3)	(0.2%)
83.3	85.3	1.9	2.4%
24.3	24.0	(0.2)	(1.0%)
6.3	6.7	0.3	6.2%
27.7	29.0	1.3	4.7%
28.3	24.6	(3.7)	(13.2%)
38.8	40.2	1.3	3.6%
1.3	1.2	(0.0)	(7.5%)
24.9	25.7	0.8	3.2%
1.0	1.1	0.1	13.0%
11.5	12.0	0.5	4.7%
16.2	15.8	(0.3)	(2.4%)
-	225.2 170.1 83.3 24.3 6.3 27.7 28.3 38.8 1.3 24.9 1.0 11.5	2225.2 225.8 170.1 169.8 83.3 85.3 24.3 24.0 6.3 6.7 27.7 29.0 28.3 24.6 38.8 40.2 1.3 1.2 24.9 25.7 1.0 1.1 11.5 12.0	$\begin{array}{c c c c c c c c c c c c c c c c c c c $





Consolidated Balance Sheet

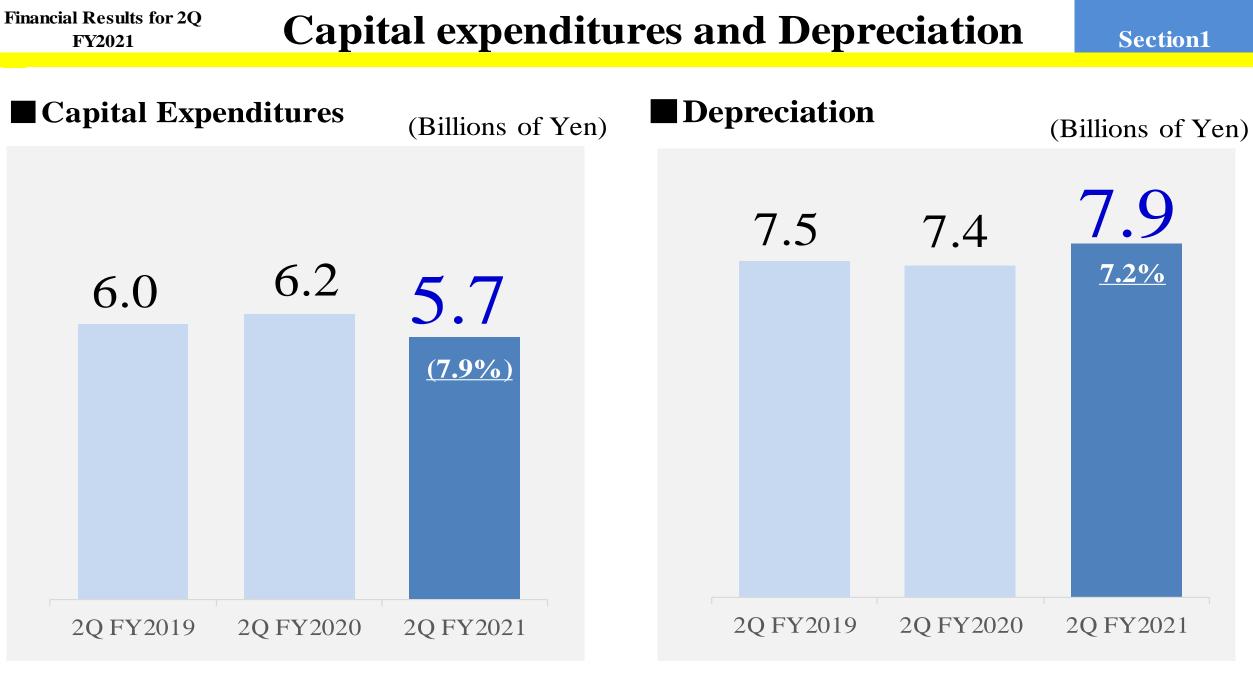
Section1

				(Billions of Yer			ions of Yen)
	2Q FY2021	FY2020	YoY		2Q FY2021	FY2020	YoY
Current assets	223.8	229.4	(5.6)	Current liabilities	100.1	98.4	1.7
Cash and deposits	56.3	56.3	(0.0)	Notes and accounts payable	18.5	25.3	(6.8)
Cash for Transportation Security	87.5	87.5	0.0	Short-term loans payable	32.5	18.8	13.7
Servises and paid				Income taxes payable	5.0	6.9	(1.8)
Notes and accounts receivable	47.8	56.0	(8.1)	Provision	2.7	2.4	0.3
Securities	0.5	0.6	(0.1)	Other	41.2	44.9	(3.6)
Raw materials and supplies	8.0	7.0	1.0				
Costs on uncompleted construction contracts	0.5	0.3	0.1	Noncurrent liabilities	73.2	59.9	13.3
Advances paid	5.8	6.2	(0.4)	Long-term loans payable	5.5	4.7	0.8
Other	17.4	15.5	1.9	Retirement benefit liability	28.0	27.5	0.5
Allowance for doubtful accounts	(0.2)	(0.2)	(0.0)	Provision for retirement benefits	1.6	1.6	0.0
				for directors (and other officers)			
Noncurrent assets	228.5	199.3	29.2	Asset retirement obligations	0.4	0.4	0.0
Property, plant, and equipment	100.6	90.4	10.1	Other	37.5	25.5	11.9
Intagible assets	44.8	32.5	12.2				
Investments and other assets	83.0	76.2	6.7	Total liabilities	173.4	158.3	15.0
				Total net assets	278.9	270.4	8.4
Total assets	452.3	428.7	23.5	Total liabilities and net assets	452.3	428.7	23.5

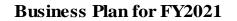
Consolidated Cash Flows

Section1

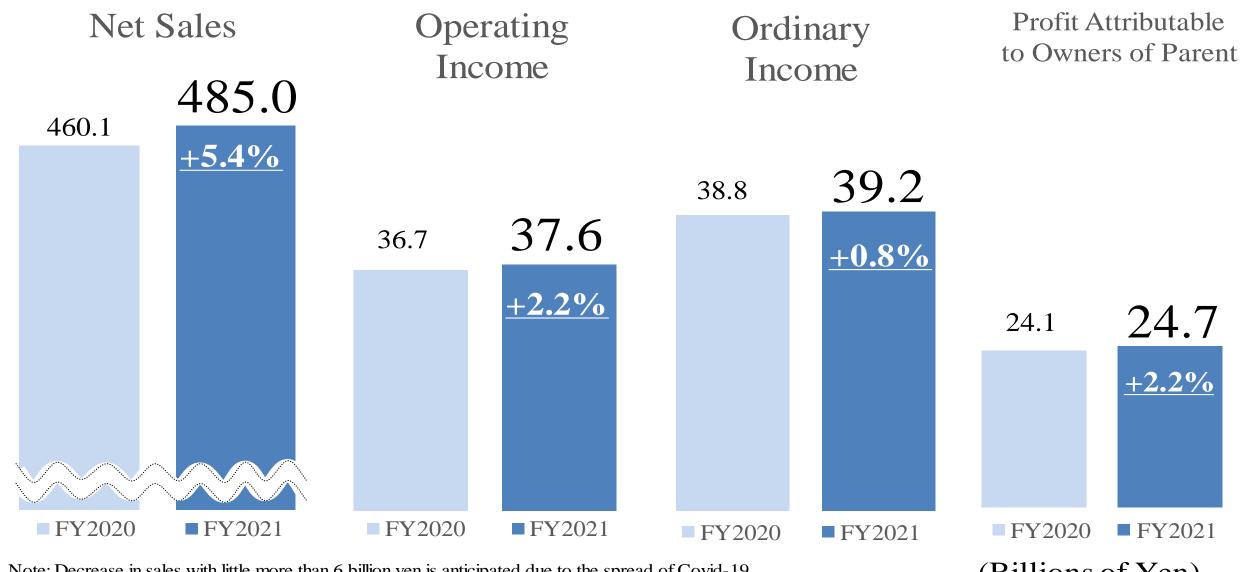
			(Billions of Yen)
	2Q FY2020	2Q FY2021	YoY
Net cass provided by (used in) operating activities	14.4	26.6	12.1
Net cash provided by (used in) investing activities	(7.7)	(21.6)	(13.8)
Net cash provided by (used in) financing activities	(7.5)	(4.4)	3.1
Cash and cash equivalents at end of period	42.5	49.3	6.7
Major items of 2Q FY2021	·		
• Net cass provided by (used in) operating activities	Income before tax		16.5
	Increase/decrease in assets/liabilities	s for Transportation Security Services	11.5
	decrease in trade receivab	les	9.6
	Depreciation		7.9
	Decrease in trade payable	s	(9.4)
	Income taxes paid		(7.4)
• Net cash provided by (used in) investing activities	Purchase of shares of subsidiaries result	ing in change in scope of consolidation	(13.6)
	Purchase of property, pla	nt, and equipment	(5.6)
• Net cash provided by (used in) financing activities	Increase(decrease) in sho	rt-term borrowings(net)	2.0
	Dividends paid		(3.5)
	Repayments of lease oblig	gations	(2.7)



Section 1	Financial Results for 2Q FY2021
Section 2	Business Plan for FY2021
Section 3	Priority Measures



Business Plan for FY2021



23

Note: Decrease in sales with little more than 6 billion yen is anticipated due to the spread of Covid-19

(Billions of Yen)

Dividends

	FY2018	FY2019	FY2020	FY2021 (Forecast)
Dividends	60	66	70	70
per share (Yen)	(30.0)Interim (30.0)Year-end	(31.0)Interim (35.0)Year-end	(34.5)Interim (35.5)Year-end	(35.0)Interim (35.0)Year-end
Payout ratio	31.3%	30.0%	29.3%	28.7%

24

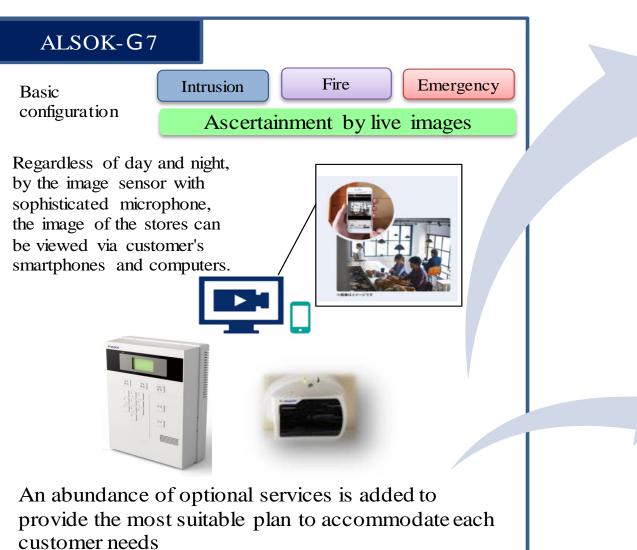
Note: () represent dividends per share for interim and year-end

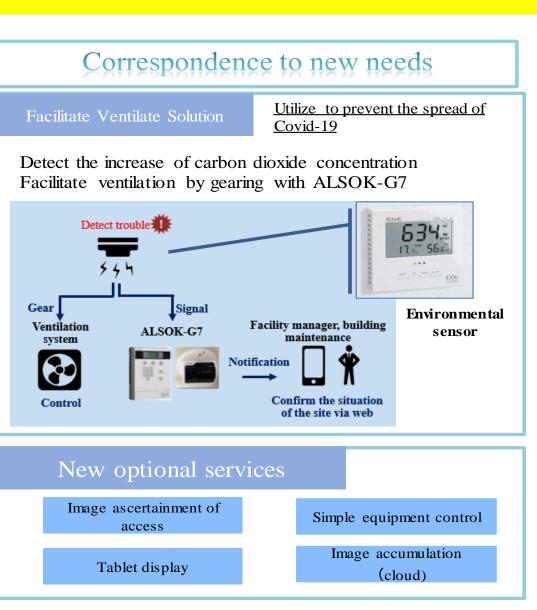
Section 1	Financial Results for 2Q FY2021
Section 2	Business Plan for FY2021
Section 3	Priority Measures

- 1 Development of New Services
- 2 Approach Towards Cutting-edge Technology
- 3 Tokyo 2020 Olympic and Paralympic Games

1 Development of New Services

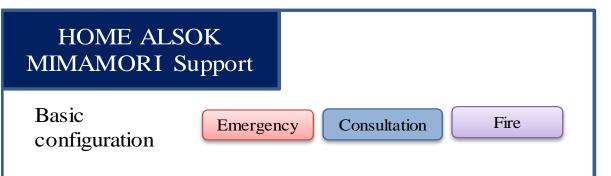
(1) New service utilizing ALSOK-G7





1 Development of New Services

(2) Watch over service utilizing HOME ALSOK MIMAMORI Support



Countermeasures against disasters cooperating with local municipalities and various services setting "community-based care" as the key point



[New Functions]

- Coordination with MIMAMORI Tags
- Heatstroke
- •Reading out early warning emails

Correspondence to new needs

Formulating the network of watchover on communities

[Watch over of elderly with dementia] •Early detection of elderly with dementia roaming around

Realization of local convivial society

Utilization in the event of a disaster

[Evacuation support]

• Notification of the start and completion of evacuation to the family

• Grasp the location of survivor

· Aggregation of the numbers of evacuee by municipalities

Realization of the streamline of rescue and data aggregation







Grasp the movement path of the users with MIMAMORI Tags

(3) Other services

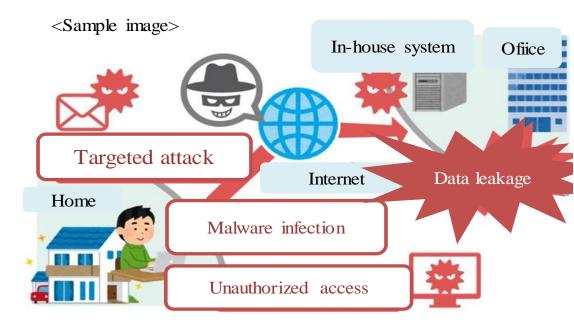
- a. Working from Home Solution Protect the environment working from home from cyber attacks
- Wireless LAN router with function of cyber security measures for households
 "SECURIE"
- Able to access the office desktop while ensuring robust security

"Soliton SecureDesktop"

b. Covid-19 Tests (Scheduled to start mid-November 2020)

Scheduled to start 3 types of Covid-19 test at MBIC Life Co., Ltd.

PCR test Antigen test Antibody test





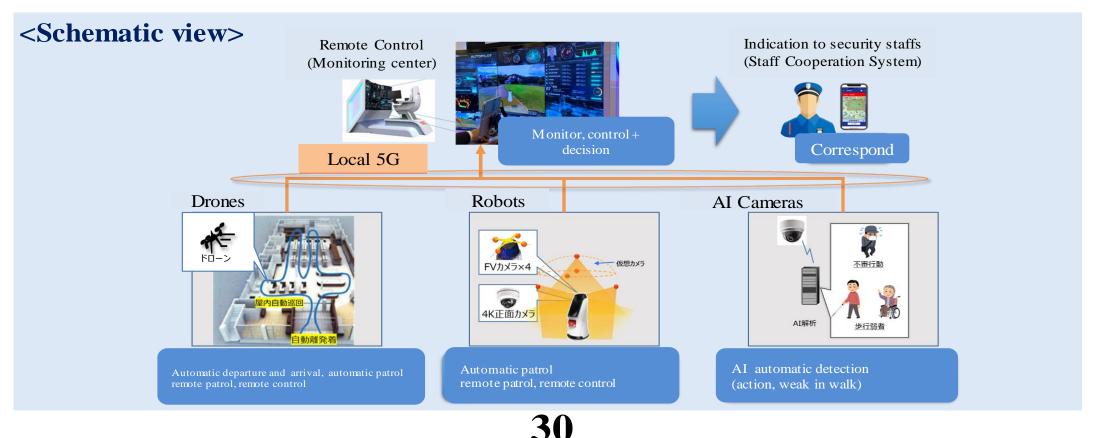


Materials to return the sampling

Specimen collection kit

Section3

- (1) Sophistication of security business utilizing local 5G
 - Commission "Development demonstrations for realizing local 5G services to solve local issues" The Ministry of Internal Affairs and Communications
 - Demonstration experiment scheduled at Haneda Airport Terminal 3 Sation
 - Consortium with Keikyu Corporation and NTT Communications Corporation

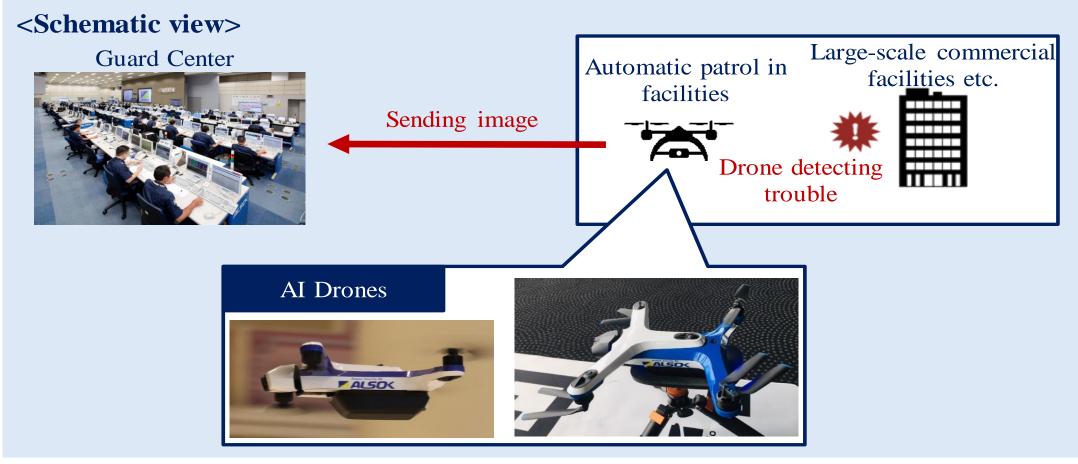


2 Approach Towards Cutting-edge Technology

Section3

(2) Labor saving and streamlining of security business utilizing AI drones

- Indoor demonstration experiment of autonomus flying drone at Tokyo SKYTREE TOWN
 - Indoor automatic patrol is possible with drones embarked with AI



2 Approach Towards Cutting-edge Technology

Section3

- (3) Realization towards remote control business of automatic drive vehicle
 - Conducted remote control business in "Demonstration experiment of route bus automatic drive on public road " with Gunma prefecture etc.

<Schematic view>

Automatic driving bus



[Envisaged events]

- Troubles inside the vehicle
- Fire
- Falling objects on roads etc.

Images inside and outside of the bus

Remote Control Dispatch to the site

32

Monitoring center



[ALSOK's role]

- Crime prevention, disaster prevention, and security enforcement inside the vehicle
- · Social watchover utilizing vehicle-mounted camera
- Remote control, dispatch to the site

33

Section3

Tokyo 2020 Olympic and Paralympic Games

The Olympic Games

- Torch Relay March 25, 2021 - July 23, 2021
- Period July 23, 2021 - August 8, 2021





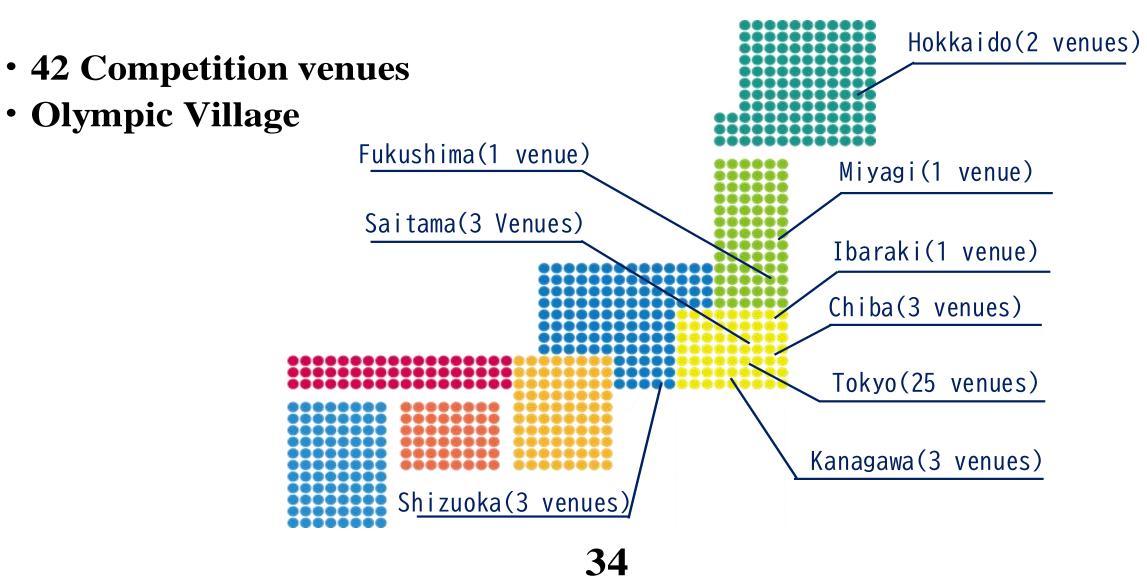
*Demonstration experiment of admission inspection

The Paralympic Games

- Torch Relay August 12, 2021 - August 24, 2021
- Period August 24, 2021 - September 5, 2021

Section3

Tokyo 2020 Olympic and Paralympic Games



Disclaimer

Figures regarding the comapany's current plans and strategies that are not historical facts are forecasts of future performance, which contain risks and uncertainly.

Actual performance may differ widely from these figures as a result of economic conditions, competitive situation, progress in technology and other factors. Investors are advised to use independent judgement before making any investment.

ALways Security OK

