

Financial Result FYE3/07 Report Meeting



May 21, 2007

Contents

Section 1	
Summary of Financial Results	3 2
Section 2	
Business Strategy	•••••15
Section 3	
Business Plan for FYE3/08	25



Section 1

Section 1 Summary of Financial Results



Summary of Financial Results

Summary of P/L				
(Unit: ¥ billion)	FYE3/07	FYE3/06	YoY	Ratio(%)
Sales	276.5	267.5	9.0	3.4%
Gross profit	73.4	68.4	5.1	7.4%
Operating profit	15.9	12.2	3.7	30.4%
Recurring profit	16.9	13.1	3.8	29.1%
Net income	7.5	5.5	2.0	36.2%



Section 1

Comparison with Business Plans

(Unit: ¥ billion)	FYE3/07	Revised Plan (11/14/06)	GAP	Achievement Ratio(%)	Original Plan <i>(</i> (5/16/06)	Achievement Ratio(%)
S a l e s	276.5	277.1	- 0.6	99.8%	277.1	99.8%
Gross profit	73.4	74.7	- 1.3	98.3%	74.7	98.3%
Operating profit	15.9	15.5	0.5	103.0%	15.0	106.5%
Recurring profit	16.9	16.2	0.7	104.4%	15.7	107.8%
Net income	7.5	8.6	- 1.0	87.9%	8.3	91.1%



Summary of Financial Results

Sales by Client Industry				
(Unit: ¥ billion)	FYE3/07 (Ratio%)	FYE3/06 (Ratio%)	YoY	Change(%)
Financial institutions	84.1 (30.4%)	82.2 (30.8%)	1.8	2.2%
B u s i n e s s corporations	153.4 (55.5%)	147.8 (55.3%)	5.6	3.8%
Government offices	30.4 (11.0%)	29.8 (11.1%)	0.7	2.2%
Individuals	8.5 (3.1%)	7.5 (2.8%)	0.9	12.1%
T o t a l	276.5 (100.0%)	267.5 (100.0%)	9.0	3.4%



Overview of Electronic Security Services

(Unit: ¥ billion)	FYE3/07	FYE3/06	YoY	Change(%)
S a I e s (% to Total Sales)	143.2 (51.8%)	140.2 (52.4%)	3.0	2.2%
Number of contracts	462,913	432,852	30,061	6.9%
Corporate clients	359,344	343,292	16,052	4.7%
Individual clients	103,569	89,560	14,009	15.6%

<Business content>

ALSOK's Electronic Security Services consist of 24/7 remote monitoring of our clients' premises from our nationwide network of Guard Centers, using on-site equipment and either telephone lines or the internet. The client base includes financial institutions and other corporate users, as well as residential households.



Guard Center (Monitoring Center)



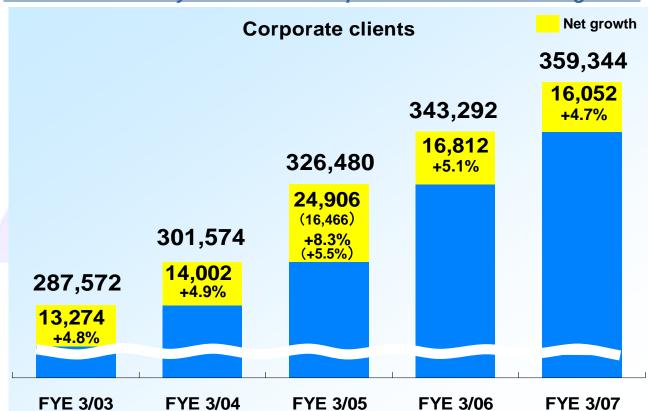
6

Summary of Financial Results

Section 1

Increase in Contracts of Electronic Security Services

Electronic Security Services for corporate clients → stable growth

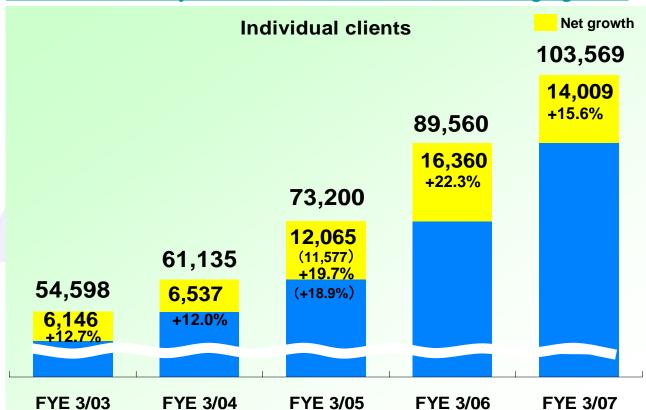


FYE 3/03 FYE 3/04 FYE 3/05 FYE 3/06 FYE 3/07
Fukushima Sohgo Security Services Co., Ltd has became a wholly owned subsidiary of ALSOK in FYE3/05. The numbers stated inside the () are the net growth excluding the number of contracts executed by Fukushima Sohgo Security Services.



Increase in Contracts of Electronic Security Services

Electronic Security Services for individual clients → high growth



Fukushima Sohgo Security Services Co., Ltd has became a wholly owned subsidiary of ALSOK in FYE3/05. The numbers stated inside the () are the net growth excluding the number of contracts executed by Fukushima Sohgo Security Services.



8

Summary of Financial Results

Section 1

Overview of Stationed Security Services

(Unit: ¥ billion)	FYE3/07	FYE3/06	YoY	Change(%)
Sales	70.9	67.5	3.3	4.9%
(% to Total Sales)	(25.7%)	(25.3%)		

Number of contracts 2,843 2,726 117 4.3%

<Business content>

This service consist of stationing security guards at our clients' premises to manage building access, patrol, monitor, and respond to emergencies.

ALSOK's Stationed Security Services also include crowd control at major events, and body guards of high-profile figures.





Overview of Transportation Security Services

(Unit: ¥ billion)	FYE3/07	FYE3/06	YoY	Change(%)
Sales	44.5	42.8	1.6	3.8%
(% to Total Sales)	(16.1%)	(16.0%)		

Number of contracts

32,980

29,519

3,461

11.7%

<Business content>

- **◆**Transportation Security Services is to transport cash or marketable securities between two locations specified by our clients.
- ♦ Services for the retail industry include the Cash Deposit Machine On-line System, which is an integrated service that covers the calculation of sales, and the transfer to a designated bank account using machines positioned inside stores.
- ◆Services for financial institutions include the Total ATM Management System



Cash transportation vehicle



Summary of Financial Results

10

· ·	_	_		
	Overview	∧ f	Othor	Sarvicas
	CACIAICM	Ul	Oulei	OCI VICES

Section 1

(Unit: ¥ billion)	FYE3/07	FYE3/06	YoY	Change(%)
Sales	17.8	16.8	1.0	6.0%
(% to Total Sales)	(6.4%)	(6.3%)		

Number of contracts

57,425

54,505

2,920

5.4%

<Business content>

- **♦**Total Building Management consists of functions such as cleaning management.
- **◆**Disaster Prevention includes checking of fire response systems.
- ◆ALSOK also provide such services such as the sale of AEDs (Automated External Defibrillators), and a dispatching service in case of vehicle accidents



Major Changes in P/L

Sales + ¥9.0 billion(YoY+3.4%)

Cost of Sales + ¥3.9 billion(YoY+2.0%)

<Major items>

Outsourcing costs +¥1.9 billion

Lease payments +¥0.7 billion

Cost of installation and +¥0.7 billion

product sold

SG&A + **¥1.3** billion(YoY+2.4%)

<Major items>

Advertisement expenses +¥0.1 billion Lease payments +¥0.2 billion

Others +¥1.1 billion

Operating profit + ¥3.7 billion(YoY+30.4%)



12

Summary of Financial Results

Section 1

Dividends

	FYE3/05	FYE3/06	FYE3/07	
Dividends per share (JPY)	17	17	20	
Payout ratio (%)	35.8% (43.4%)	32.1% (46.6%)	26.8% (42.2%)	

[※] The number stated inside the () are the non-consolidated payout ratio.



Others

Number of employees

(Unit:	person)	
-\/E 0/0	_	

FYE 3/05	FYE 3/06	FYE 3/07
24,185	24,703	25,302

Capital expenditures

(Unit: ¥ billion)

FYE 3/05	FYE 3/06	FYE 3/07
16.5	14.1	11.6

Depreciation

(Unit: ¥ billion)

FYE 3/05	FYE 3/06	FYE 3/07
10.8	10.9	10.2



14

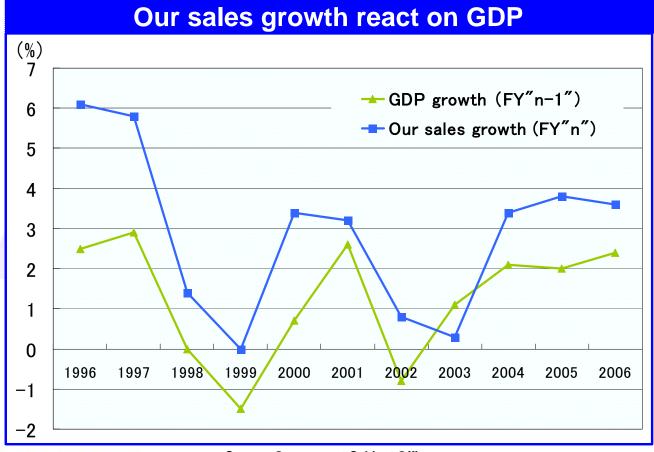
Business Strategy Section 2

Section 2 Business Strategy



Business Strategy Section 2

Economic Growth and Our Sales Growth



ZALSOK

Source: Government Cabinet Office 16

Business Strategy

Business Strategy

Section 2

Actions for achieving ¥300 billion sales

- Strengthening sales force in Electronic Security Services
 - Corporate clients
 - Individual clients
- Outsourcing needs of financial institutions
- Positively deploying Station Security Services
- Approaching to the newly arising social needs
 - PFI project
- Developing foreign operations



Business Strategy Section 2

Strengthening Sales Force in Electronic Security Services ≪ Corporate clients ≫

Promoting business strategies for each geographical region

Reinforcing business in major cities such as Tokyo, Nagoya and Osaka

Providing "Solution-Providing Proposals"

Enforce consultation style and solution style sales

Developing relations with existing clients

Carry out thorough client management



18

Business Strategy Section 2

Strengthening Sales Force in Electronic Security Services

≪ Individual clients ≫

- Reinforcing advertisement
- Expanding sales channels such as house-builders
- Building more "home security shops"







Outsourcing Needs of Financial Institutions

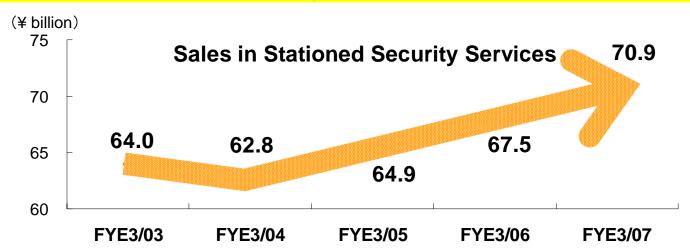
- Developing ATM management business
 - Business with regional banks
 - ATMs placed inside bank branches
- Taking in back-office service of financial institutions' subsidiaries
- Cash transportation business outsourced by Bank of Japan
- Privatization of the postal services



ZALSOK

20

Positively Deploying Station Security Services Section 2



- Systematically strengthening the sales forces
- Security Robot
 Launched a new system "Reborg-Q" at AQUA CITY ODAIBA, Tokyo in 2006





at ODAIBA (Tokyo)

Business Strategy Section 2

Approaching to the Newly Arising Social Needs

PFI(Private Financial Initiative) project [Recent orders]

 Shimane Asahi Correctional Facility (Prison) from October 2008 to March 2026
 Sales over ¥10 billion

Harima Correctional Facility and others (Prison)
 from October 2007 to March 2022
 Sales over ¥5 billion

Others

- Hall of House of Representative member
- The central common government offices No.7
- Kudan common government offices No.3 / Chiyoda City Office, etc.



Harima Correctional Facility (rendering)



22

Business Strategy

Section 2

Developing Foreign Operations

Basic strategy

Reacting to the demands of Japanese companies setting up oversea operations

Next step

Developing operating base in Southeast Asia







Actions for Achieving Recurring Profit of ¥30 Billion

- Increase sales and number of contracts
- Reduce cost in security service operations
 - Minimize false alarm dispatches
 - Improve the efficiency of operations of Transportation Security Services
- Cost reduction
 - Accounting System Development Project (an ERP System)
 - Reducing purchase cost of equipments



24

Business Plan for FYE 3/08 Section 3

Section 3

Business Plan for FYE3/08



Section 3

Business Plan for FYE3/08

(Unit: ¥ billion)	Amount	% to total sales	YoY	Change(%)
S a l e s	285.9	100.0	9.3	3.4
Gross profit	76.6	26.8	3.2	4.3
Operating profit	17.8	6.2	1.9	11.4
Recurring profit	18.6	6.5	1.7	9.9
Net income	9.9	3.5	2.4	31.0



26

Business Plan for FYE3/08

Sales by Sales Segment

(Unit: ¥ billion)	Amount	% to total sales	YoY	Change(%)
Electronic Security Services	148.2	51.8	4.9	3.4
Services Stationed Security Stationed Security Services Transportation	72.3	25.3	1.4	1.9
Transportation Security Services	46.2	16.2	1.7	3.8
Other Services	19.2	6.7	1.4	7.7
T o t a l	285.9	100.0	9.3	3.4



Major Changes in P/L

Sales + **¥9.3** billion(YoY +3.4%)

Cost of Sales + ¥6.1 billion(YoY +3.0%)

<Major items>

Labor cost +¥4.6 billion

Depreciation +¥0.8 billion

Cost of goods sold +¥1.1 billion

SG&A + **¥1.3** billion(YoY +2.3%)

<Major items>

Personnel cost +¥1.5 billion

Depreciation +¥0.4 billion

Operating profit + ¥1.9 billion(YoY +11.4%)



28

Business Plan for FYE3/08 Section 3

Other Plans

[Electronic Security Services]

	FYE3/08 Plan	YoY	Change(%)
Number of contracts	39,600	9,539	31.7%
Corporate clients	20,500	4,448	27.7%
Individual c l i e n t s	19,100	5,091	36.3%
(Unit:¥ billion)	FYE3/08 Plan	YoY	Change(%)
C a p i t a l expenditures	11.8	0.1	1.1%
Depreciation	11.4	1.2	11.7%



<Reference>



30

Reference

Kidzania Tokyo

Opening of ALSOK's Security Center Pavilion



Opening ceremony

Becoming a security guard



ALSOK's Athletes



Yuka Kamino short-track speed skating

Ken Akashi competitive walking



Chiharu Icho wrestling (48kg class)



judo (over 100kg class)
Saori Yoshida
wrestling (55kg class)



Sae Nakazawa judo (78kg class)




Kaori Icho wrestling (63kg class)

32

Reference

New Headquarters





Disclaimer

Figures regarding the company's current plans and strategies that are not historical facts are forecasts of future performance, which contain risks and uncertainty.

Actual performance may differ widely from these figures as a result of economic conditions, competitive situation, progress in technology and other factors. Investors are advised to use independent judgement before making any investment.





